



Mormax Company, Inc. 8 Westchester Plaza Elmsford, NY 10523 914-699-0101 sales@mormax.com

mormax.com



Rout/cut top of wood/stone/etc. for outlet bezel as indicated on template labeled "TOP TEMPLATE".





Rout/cut bottom of wood/stone/etc. for outlet bezel as indicated on template labeled "BOTTOM TEMPLATE".

## **CUT HOLE IN BOTTOM**



**INSTALL OUTLET** 

Insert outlet from bottom, and adjust nuts above and below both of the mounting brackets so that the tops of the mounting brackets are flush with the wood/stone/etc. as shown.

## NOTE: Max Torque Force when tightening nuts is: 0.4 N·cm ~ 0.6 N·cm



SECURE SCREWS

Insert screws into holes on the mounting bracket and screw in, locking the outlet in place.



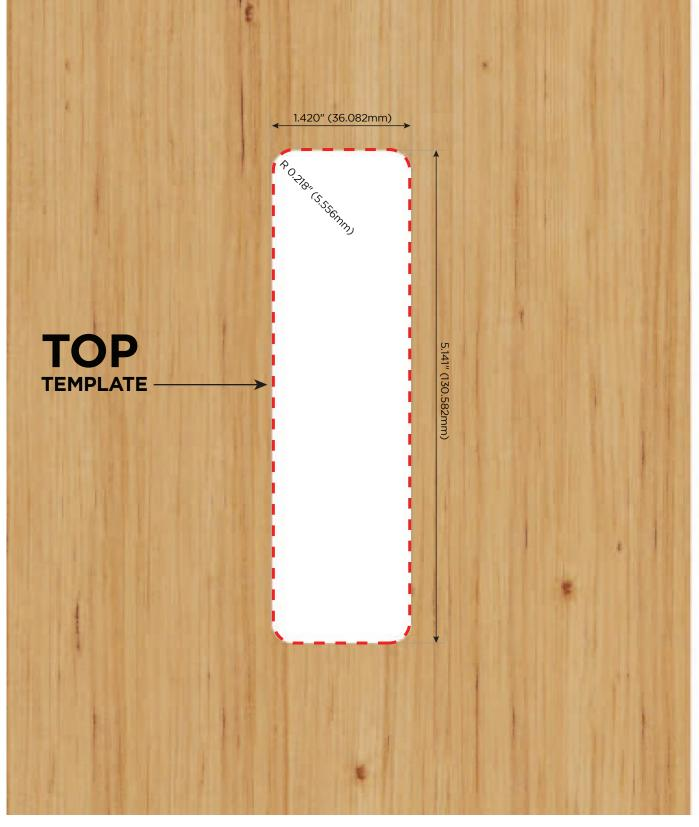




Mormax Company, Inc. 8 Westchester Plaza Elmsford, NY 10523 Section 699-0101

Sales@mormax.com

mormax.com



© 2021 Metro Light & Power, LLC. All rights reserved. US Patent No(s) 10,841,990; 10,847,959; other Patents Pending Metro Light & Power, LLC | 11 Smith Street, Englewood, NJ 076316 | T: 201-416-4160 | F: 208-979-4613 | info@metrolightandpower.com | www.metrolightandpower.com



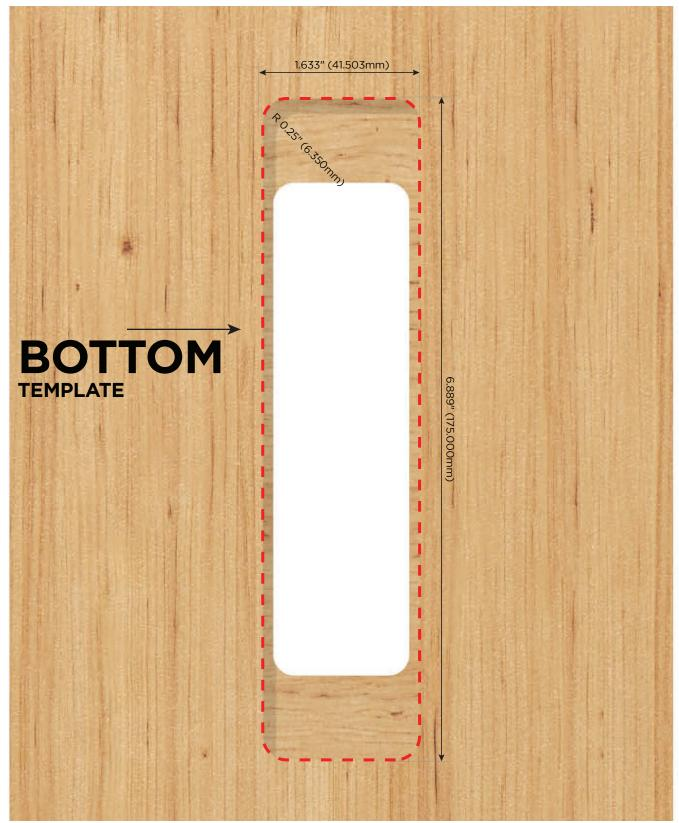




Mormax Company, Inc. 8 Westchester Plaza Elmsford, NY 10523 Section 699-0101

sales@mormax.com

mormax.com



© 2021 Metro Light & Power, LLC. All rights reserved. US Patent No(s) 10,841,990; 10,847,959; other Patents Pending Metro Light & Power, LLC | 11 Smith Street, Englewood, NJ 076316 | T: 201-416-4160 | F: 208-979-4613 | info@metrolightandpower.com | www.metrolightandpower.com








Mormax Company, Inc. 8 Westchester Plaza Elmsford, NY 10523 914-699-0101

sales@mormax.com

mormax.com



Metro Light & Power, LLC | 11 Smith Street, Englewood, NJ 076316 | T: 201-416-4160 | F: 208-979-4613 | info@metrolightandpower.com | www.metrolightandpower.com |